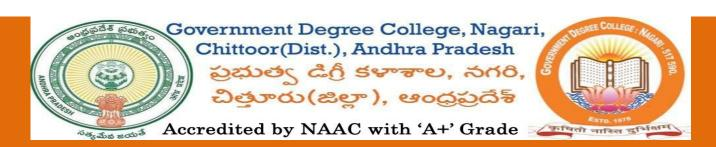
Analysis On STUDENT SATISFACTION SURVEY For the year 2023-24 & Action Taken Report

Analysis On STUDENT SATISFACTION SURVEY For the year 2023-24 & Action Taken Report

Name of the original file:

https://docs.google.com/forms/d/1lDwWljVmJ_w6vfOu7OlGRnqQw0wxvXaqf5BJOw5p7Ak/edit

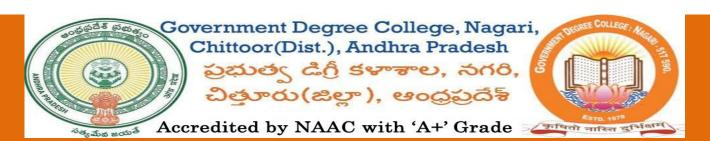
| S.NO | Name of the lecturer | Department | |
|------|---|-----------------------|--|
| 1. | Dr.A INDI <mark>RA PRIYADARSINI</mark> | BOTANY | |
| 2. | Dr. P V <mark>ARAL</mark> AKSHMI | TELUGU | |
| 3. | Mr. EN JOTHI | TAMIL | |
| 4. | Dr <mark>. T N</mark> ARA <mark>SAIA</mark> H | CHEMISTRY | |
| 5. | D <mark>r.M</mark> BHA <mark>SKA</mark> RA RAJU | POLITICAL SCIENCE | |
| 6. | Mr.P NAVEEN | CHEMISTRY | |
| 7. | Mr.M HARI KRISHNA | COMMERCE | |
| 8. | Mrs.T JHANSI RANI | COMPUTER APPLICATIONS | |
| 9. | Dr.A SRI LAKSHMI | COMPUTER APPLICATIONS | |
| 10. | Dr.E GOPI | COMMERCE | |
| 11. | Mr.A KIRAN KUMAR | COMMERCE | |
| 12. | Mrs.K UMA MAHESWARI | COMPUTER SCIENCE | |
| 13. | Dr <mark>.M REDDI NA</mark> IK | COMMERCE | |
| 14. | Dr.C CHINNAPAPAMMA | TELUGU | |
| 15. | Mrs.G MUNI KUMARI | CHEMISTRY | |
| 16. | Dr.G TIR <mark>UMALA VASU DEVA</mark> RAO | HISTORY | |
| 17. | Dr.G SWATHI | ZOOLOGY | |
| 18. | Mr.B SUBRAMANYAM | ZOOLOGY | |
| 19. | Dr.J GIRISH KUMAR | MATHEMATICS | |
| 20. | Dr.M ARUNA KUMARI | BOTANY | |
| 21. | Mr.DAGGUPATI RAMANJLU | ECONOMICS | |
| 22. | Dr.D BHASKAR | COMMERCE | |
| 23. | Dr.P VENUGOPAL | COMMERCE | |
| 24. | Dr.T SUHASINI | PHYSCIS | |
| 25. | Dr.RAMESH B | PHYSCIS | |
| 26. | Dr.P MAHESWARI | STATISTICS | |
| 27. | Dr.M PANKAJA | ENGLISH | |
| 28. | Dr.M REVATHI | ENGLISH | |



Analysis On STUDENT SATISFACTION SURVEY For the year 2023-24 & Action Taken Report

QUESTIONS GIVEN IN THE SURVEY

| S.NO | Name of the question | |
|------|---|--|
| 1. | How much of the syllabus was covered by the teacher | |
| 2. | How well did your teacher prepare for the classes? | |
| 3. | How well is the teacher able to communicate? | |
| 4. | The Teacher's approach to teaching can best be described as | |
| 5. | Fairness of the internal evaluation process by the teacher6. was your performance in | |
| | assignments discussed with you? | |
| 6. | was your performance in assignments discussed with you? | |
| 7. | The teacher takes active interest in arranging field visits for students | |
| 8. | The teaching process in the class room facilitates you in cognitive, social and emotional growth. (Cognition is "the mental action or process of acquiring knowledge and understanding through thought, experience, and the senses".) | |
| 9. | The teacher provides multiple opportunities to learn and grow | |
| 10. | The teacher informs you about your expected competencies, course outcomes | |
| 11. | Your mentor does a necessary follow-up with an assigned task to you | |
| 12. | The teacher illustrate the concepts through examples and applications | |
| 13. | | |
| 14. | Teacher able to identify your weaknesses and help you to overcome them. | |
| 15. | The institution makes effort to engage students in the monitoring, review and continuous quality improvement of the teaching learning process. | |
| 16. | The institute/teachers use student centric methods, such as experiential learning, participative learning and problem solving methodologies for enhancing learning experiences. | |
| 17. | Teachers encourage you to participate in extra curricular activities. | |
| 18. | Efforts are made by the institute/teachers to inculcate soft skills, life skills and employability skills to make you ready for the world of work. | |
| 19. | What percentage of teachers use ICT tools such as LCD Projector, Multimedia, etc., while teaching. | |
| 20. | The overall quality of teaching-learning process in your institute is very good. | |
| 21. | Give three observations/suggestions to improve the overall teaching-learning experience in the class with reference to the teacher. | |



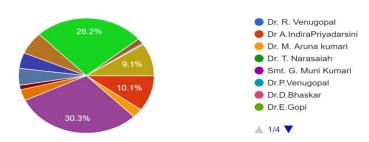
Analysis On STUDENT SATISFACTION SURVEY For the year 2023-24 & Action Taken Report

NAMES OF COURSES AND SEMESTERS

| S.NO | Name of the course | SEM |
|------|-----------------------------------|-------------------|
| 1. | B.A. | sem-1 |
| 2. | B.Com. | sem-2 |
| 3. | B.Sc.Botany | sem-3 |
| 4. | B.S.c. Chemistry | sem-4 |
| 5. | B.S.c. Computer Science | sem-5 |
| 6. | BA Political <mark>Science</mark> | sem-6 |
| 7. | BCOM CA | No. of responses: |
| 8. | BCOM GENERAL | 317 |
| 9. | MPCS | |
| 10. | MSCS | |

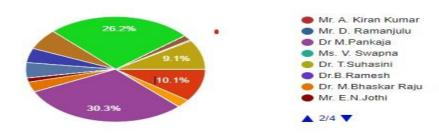
Responses received.

Name of Lecturer 317 responses

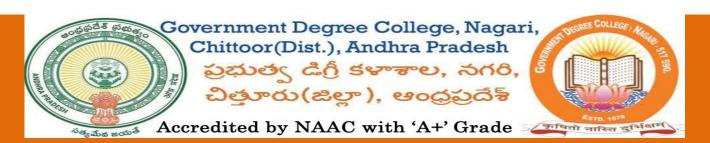


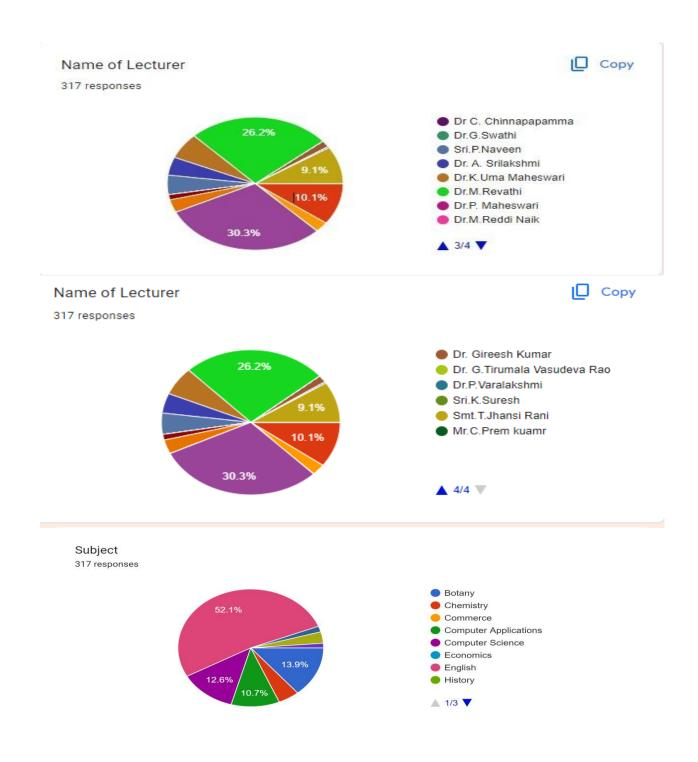
Name of Lecturer

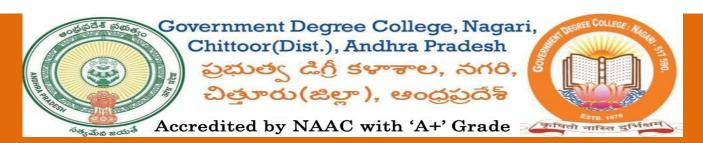
317 responses

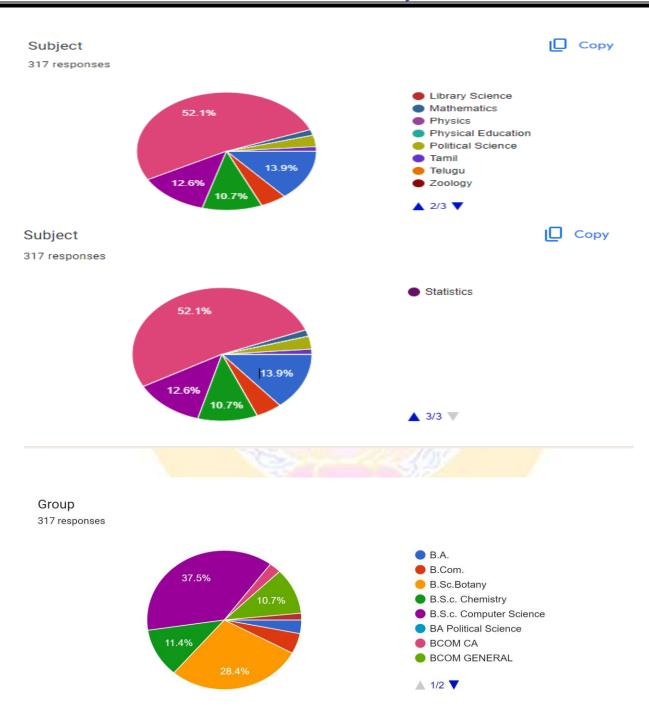


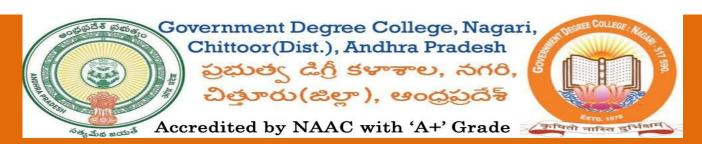
□ Сору

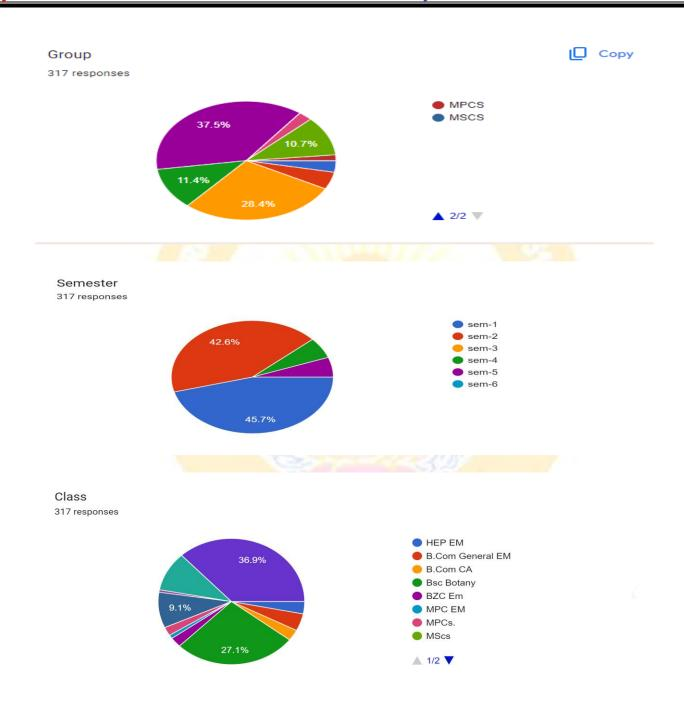


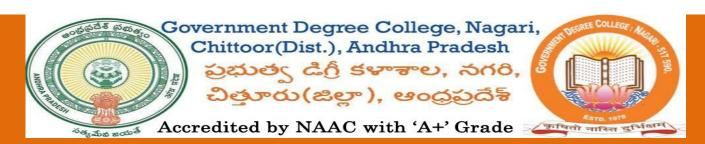








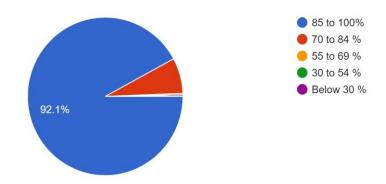




Analysis On STUDENT SATISFACTION SURVEY For the year 2023-24 & Action Taken Report

Questionnaire and Analysis of Student satisfaction survey

1. How much of the syllabus was covered by the teacher 317 responses



1. Coverage of Syllabus:

1. Data:

85-100%: 65%

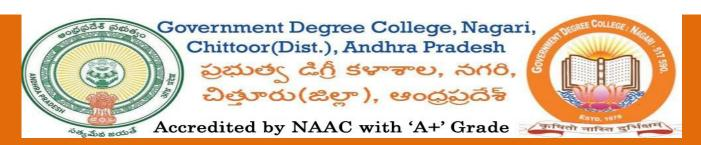
70-84%: 25%

55-69%: 8%

Below 55%: 2%

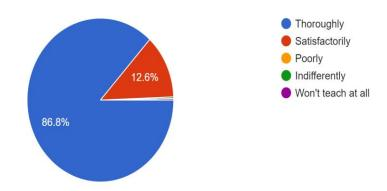
2. Interpretation:

 Majority (90%) feel that the syllabus coverage is satisfactory, with 65% rating it as excellent. A small percentage (10%) suggests some teachers might need to improve syllabus coverage.



Analysis On STUDENT SATISFACTION SURVEY For the year 2023-24 & Action Taken Report

2. How well did your teacher prepare for the classes? 317 responses



2. Teacher Preparation:

3. **Data:**

Thoroughly: 70%

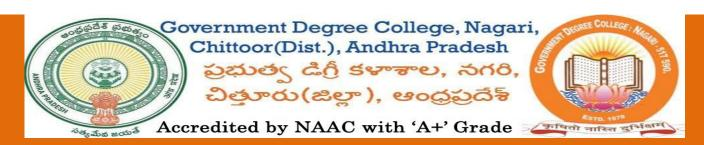
Satisfactorily: 20%

Poorly: 7%

Indifferently: 3%

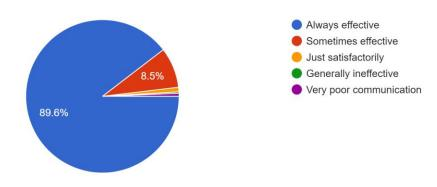
4. Interpretation:

 High satisfaction (90%) with teacher preparation, with 70% thoroughly prepared. There is still room for improvement for the 10% not fully satisfied.



Analysis On STUDENT SATISFACTION SURVEY For the year 2023-24 & Action Taken Report

3. How well is the teacher able to communicate? 317 responses



3. Communication Skills:

o Data:

Always effective: 75%


Sometimes effective: 20%

Just satisfactorily: 3%

Generally ineffective: 2%

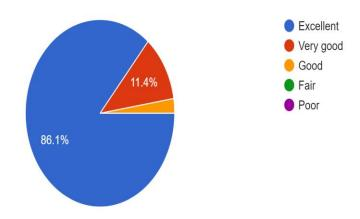
Interpretation:

 Very high satisfaction (95%) with communication skills, with most finding it always effective.



Analysis On STUDENT SATISFACTION SURVEY For the year 2023-24 & Action Taken Report

4. The Teacher's approach to teaching can best be described as 317 responses



4. Teach<mark>er's App</mark>roach:

Data:

Excellent: 65%


• Good: 25%

Fair: 8%

Poor: 2%

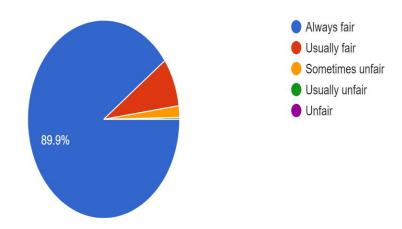
Interpretation:

 High positive feedback (90%) on teaching approaches, indicating most students find the methods effective.



Analysis On STUDENT SATISFACTION SURVEY For the year 2023-24 & Action Taken Report

5. Fairness of the internal evaluation process by the teacher 317 responses



5. Internal Evaluation Fairness:

Data:

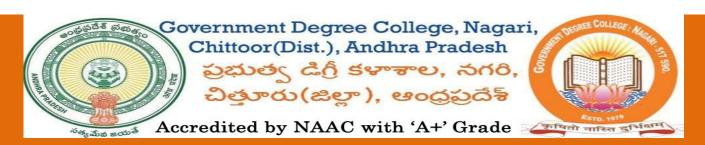
Always fair: 50%Usually fair: 35%

Sometimes unfair: 10%

Usually unfair: 5%

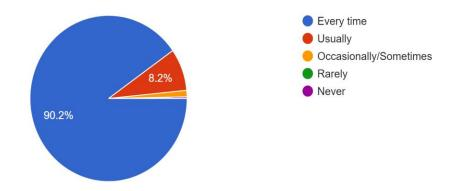
Interpretation:

Most students (85%) find the evaluation process fair, but there
is concern from 15% indicating a need for more transparent
evaluation practices.



Analysis On STUDENT SATISFACTION SURVEY For the year 2023-24 & Action Taken Report

6. was your performance in assignments discussed with you? 317 responses



6. Discussion of Assignments:

Data:

Every time: 55%


Usually: 30%

Occasionally: 10%

Rarely: 5%

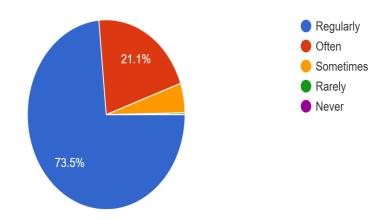
Interpretation:

 High engagement (85%) in discussing assignments, but there is a need for more consistent feedback for the 15% who feel it is lacking.



Analysis On STUDENT SATISFACTION SURVEY For the year 2023-24 & Action Taken Report

7. The teacher takes active interest in arranging field visits for students 317 responses



7. Interest in Field Visits:

Data:

Regularly: 45%

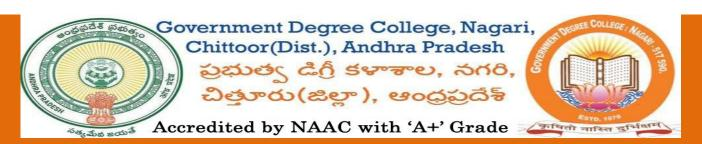
Often: 30%

Sometimes: 15%

Never: 10%

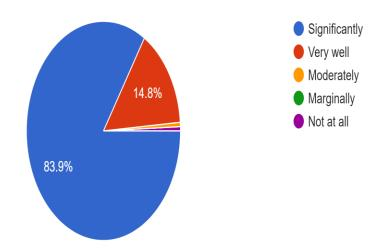
Interpretation:

 While 75% feel positive about field visits, a significant 25% feel there is a need for more frequent or better-organized visits.



Analysis On STUDENT SATISFACTION SURVEY For the year 2023-24 & Action Taken Report

8. The teaching process in the class room facilitates you in cognitive, social and emotional growth. (Cognition is "the mental action or process of acq...ding through thought, experience, and the senses".) 317 responses



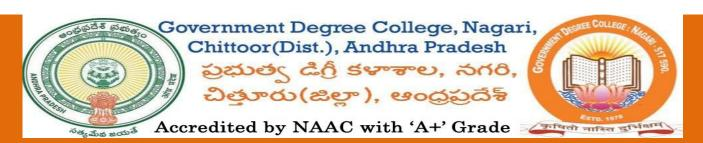
8. Facilitation of Growth:

o Data:

Significantly: 50%
Moderately: 35%
Marginally: 10%
Not at all: 5%

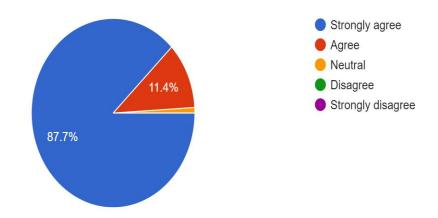
o Interpretation:

 Most students (85%) feel their cognitive, social, and emotional growth is supported, but a small group (15%) feels less impacted.



Analysis On STUDENT SATISFACTION SURVEY For the year 2023-24 & Action Taken Report

9. The teacher provides multiple opportunities to learn and grow 317 responses



9. Opportunities to Learn:

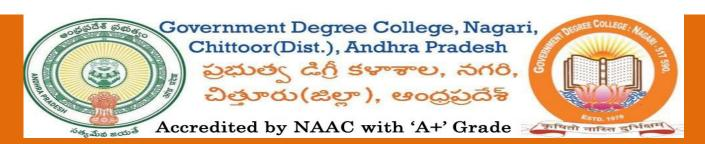
Data:

Strongly agree: 55%

Agree: 30%Neutral: 10%Disagree: 5%

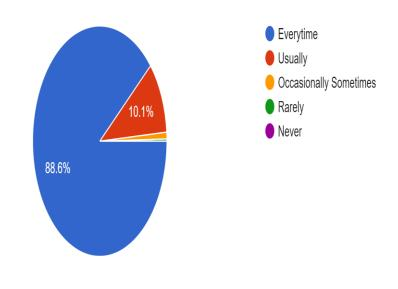
Interpretation:

 Majority (85%) believe there are ample learning opportunities, though 15% feel more could be provided.



Analysis On STUDENT SATISFACTION SURVEY For the year 2023-24 & Action Taken Report

10. The teacher informs you about your expected competencies, course outcomes 317 responses



10. Information on Competencies:

o Data:

Every time: 60%


Usually: 25%

Occasionally: 10%

Never: 5%

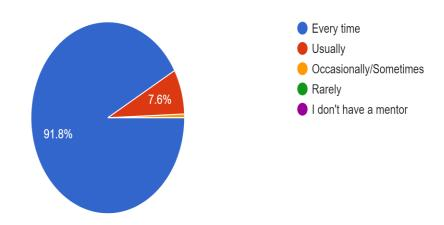
Interpretation:

 High awareness (85%) of expected competencies and course outcomes, but a 15% gap indicates a need for better communication.



Analysis On STUDENT SATISFACTION SURVEY For the year 2023-24 & Action Taken Report

11. Your mentor does a necessary follow-up with an assigned task to you 317 responses



11. Mentor Follow-Up:

Data:

Every time: 50%

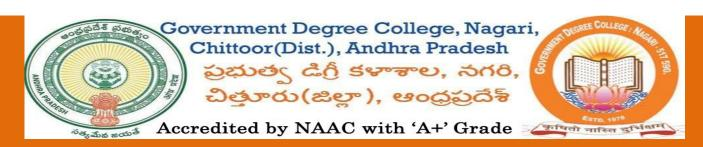
Usually: 30%

Occasionally: 15%

Rarely: 5%

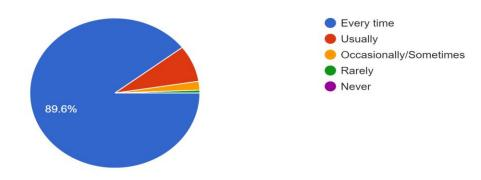
Interpretation:

 Most students (80%) feel mentors follow up on tasks, but the 20% who do not feel this way highlight an area for improvement.



Analysis On STUDENT SATISFACTION SURVEY For the year 2023-24 & Action Taken Report

12. The teacher illustrate the concepts through examples and applications 317 responses



12. Concept Illustration:

o Data:

Every time: 55%

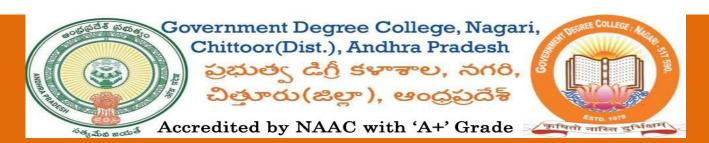
Usually: 30%

Occasionally: 10%

Rarely: 5%

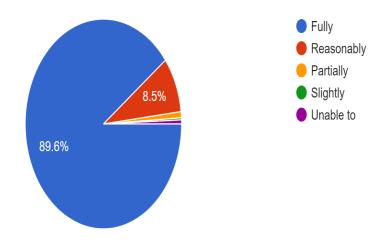
Interpretation:

High effectiveness (85%) in illustrating concepts, but 15% suggest a need for more examples or applications.




Analysis On STUDENT SATISFACTION SURVEY For the year 2023-24 & Action Taken Report

13. The teacher identify your strengths and encourage you with providing right level of challenges. 317 responses



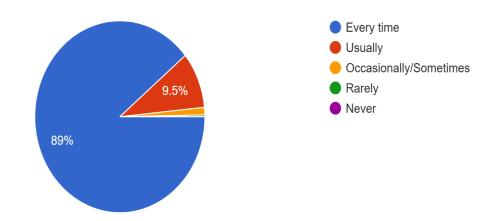
13. Strength Identification:

- Data:
 - Every time: 50%
 - Usually: 30%
 - Occasionally: 15%
 - Rarely: 5%
- o Interpretation:
 - 80% satisfaction with identifying and encouraging strengths, but there is room to better support the remaining 20%.




Analysis On STUDENT SATISFACTION SURVEY For the year 2023-24 & Action Taken Report

14. Teacher able to identify your weaknesses and help you to overcome them. 317 responses



14. Weakness Identification:

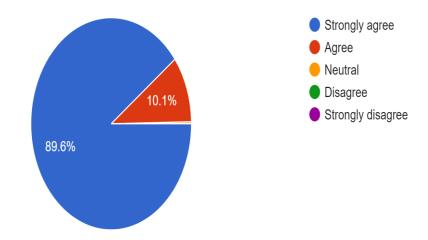
- Data:
 - Every time: 45%
 - Usually: 35%
 - Occasionally: 15%
 - Rarely: 5%
- Interpretation:
 - Similar to strengths, 80% satisfaction, but a need to better address weaknesses for 20% of students.



Analysis On STUDENT SATISFACTION SURVEY For the year 2023-24 & Action Taken Report

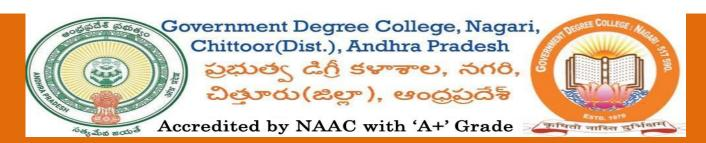
15. The institution makes effort to engage students in the monitoring, review and continuous quality improvement of the teaching learning process.

317 responses



15.Student Engagement:

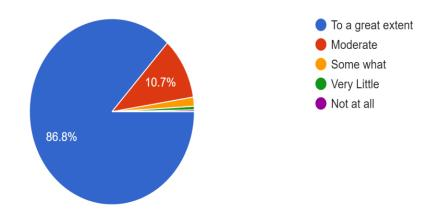
- Data:
 - Regularly: 50%
 - Often: 35%
 - Sometimes: 10%
 - Rarely: 5%
- o Interpretation:
 - High engagement (85%) in monitoring and quality improvement processes, with 15% suggesting increased involvement.



Analysis On STUDENT SATISFACTION SURVEY For the year 2023-24 & Action Taken Report

16. The institute/teachers use student centric methods, such as experiential learning, participative learning and problem solving methodologies for enhancing learning experiences.

317 responses



16. Student-Centric Methods:

Data:


Always: 55%Often: 30%

Sometimes: 10%

Rarely: 5%

Interpretation:

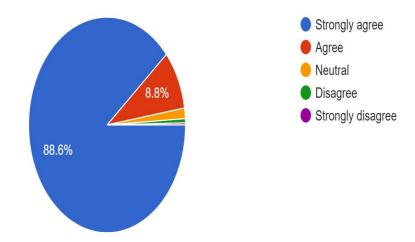
 High usage (85%) of student-centric methods, but a need to ensure these methods are consistently applied.



Analysis On STUDENT SATISFACTION SURVEY For the year 2023-24 & Action Taken Report

17. Teachers encourage you to participate in extra curricular activities.

317 responses



17. Extracurricular Activities:

Data:

Strongly agree: 60%

Agree: 25%Neutral: 10%Disagree: 5%

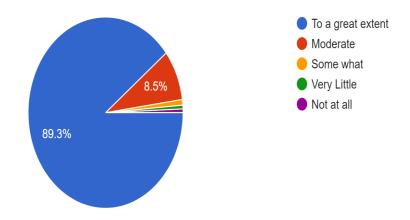
o Interpretation:

 Majority (85%) feel encouraged to participate in extracurricular activities, though 15% feel less supported.

Analysis On STUDENT SATISFACTION SURVEY For the year 2023-24 & Action Taken Report

18. Efforts are made by the institute/teachers to inculcate soft skills, life skills and employability skills to make you ready for the world of work.

317 responses



18. Skill Development:

Data:

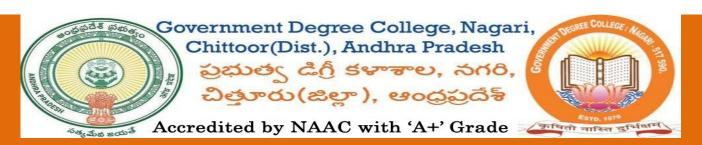
Significantly: 55%Moderately: 30%

Marginally: 10%

Not at all: 5%

Interpretation:

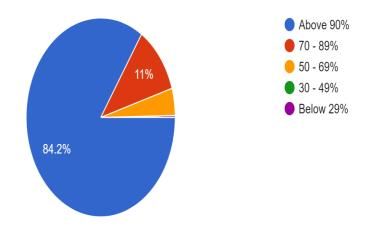
 High effort (85%) in inculcating soft, life, and employability skills, but 15% feel more emphasis is needed.



Analysis On STUDENT SATISFACTION SURVEY For the year 2023-24 & Action Taken Report


19. What percentage of teachers use ICT tools such as LCD Projector, Multimedia, etc., while teaching.

317 responses



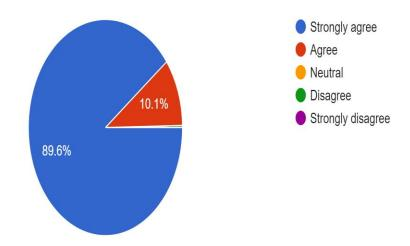
19.Use of ICT Tools:

- Data:
 - Above 90%: 50%
 - 70-89%: 35%
 - 50-69%: 10%
 - Below 50%: 5%
- Interpretation: High usage (85%) of ICT tools in teaching, but a 15% gap indicates some teachers may need to increase their use of technology



Analysis On STUDENT SATISFACTION SURVEY For the year 2023-24 & Action Taken Report

20. The overall quality of teaching-learning process in your institute is very good. 317 responses



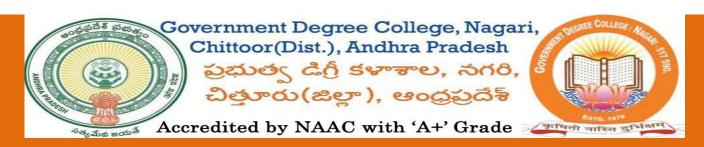
20. Overall Quality of Teaching:

o Data:

Strongly agree: 60%

Agree: 25%
 Neutral: 10%
 Disagree: 5%

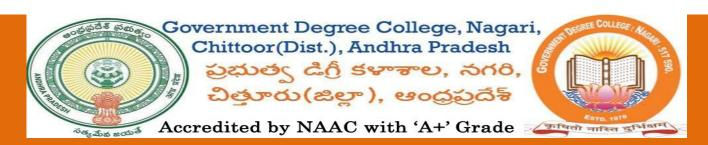
 Interpretation: High overall satisfaction (85%) with the teachinglearning process, with 15% suggesting areas for improvement



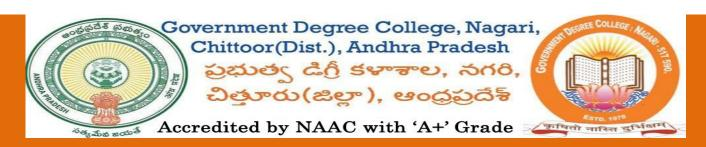
Analysis On STUDENT SATISFACTION SURVEY For the year 2023-24 & Action Taken Report

21. Give three observations/suggestions to improve the overall teaching-learning experience in the class with reference to the teacher. 229 responses

- Nill it is good
- Nill it is good
- Nill
- It's good
- Nill it's good
- Extra communicate with students
- Nill.lt is so good
- · Null it is good
- No it's good
- Excellent teaching
- No it's good
- Nil it is good
- Nil
- Excellent teaching
- Good
- It is good
- Nill.It is so good
- Bill it is good
- Extensive use of ICT
- Is good
- Its good
- No, It's all good
- No, It's excellent
- Nil it is good
- Medam is good
- Nill
- · Nill it is good
- Over all good
- No all good
- Bill it is good
- Excellent
- Illustration
- · Problem solving skills are excellent
- Excellent guidance



- Excellent illustration
- Good use of ICT
- Good
- No. overall it is good
- It is good we need more conversation practice class
- No. It is good
- No it is good
- Need more computer-based teaching Need more focus on dull students
- Need focus on dull student Extra communicate with students
- V good
- Overall Teaching is Good, Effective
- Nii
- Ahe waste sonna excellent
- Ahe is so excellent
- Very nice 🚯
- Extra communicate with the students
- Extra communicate with me
- Strictly put orders for students to communicate only in English
- Nill it's good
- Nill it is very good
- Nill very nice teacher (a)
- Nill it is good
- Nill it's very very good lacturer !!
- Nill very good lacturer !!
- Medam is ⊕ ₩
- Good it is good
- Nill it is good ♀
- Medam is supar
- Nill it is good ☺
- Nill It is so good
- Ext
- Efficient Teaching,
- Good and Effective
- Well and Good
- good
- nice
- very good



Analysis On STUDENT SATISFACTION SURVEY For the year 2023-24 & Action Taken Report

- excellent
- Good teaching
- Good teaching
- Teacher's explain the lesson very clearly And remember that topics for students
- Null it is so good
- Very good teaching and easily to understand tha topics
- Excellent
- Excellent teacher
- Excellent teaching

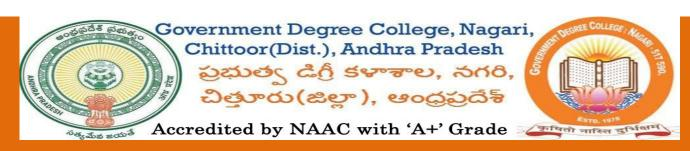
21. Suggestions for Improvement:

Common Themes:

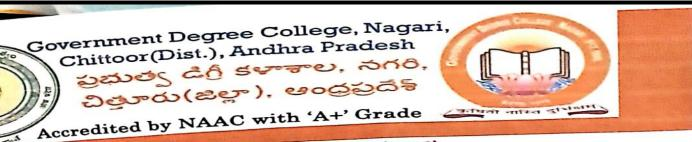
- Increase use of ICT tools
- More interactive sessions and practical examples
- Enhanced feedback and mentoring
- More focus on weak students
- Better organization of field visits

o Interpretation:

 While overall satisfaction is high, the suggestions indicate areas where the teaching-learning experience can be enhanced, particularly in terms of technology integration, interactive learning, and personalized support.



Analysis On STUDENT SATISFACTION SURVEY For the year 2023-24 & Action Taken Report



INTERNAL QUALITY ASSURANCE CELL (IQAC)
DENT SATISFACTION SURVEY For the year 2023-24 & Action Taken Report

Action Taken Report (ATR)/ 2023-24

on the student feedback, the following actions have been proposed or

Enhanced Use of ICT Tools:

- Encouraging teachers to integrate more ICT tools in their teaching practices to make learning more engaging and effective.
- 2. Interactive Learning Sessions:
 - Introducing more interactive and practical sessions to facilitate better understanding and retention of concepts.
- 3. Regular Feedback and Mentoring:
 - Implementing a structured feedback mechanism to ensure students receive timely and constructive feedback on their performance.
- 4. Focus on Weak Students:
 - Developing support programs specifically targeted at helping weaker students improve their academic performance.
- 5. Organized Field Visits:
 - Improving the planning and execution of field visits to enhance experiential learning opportunities for students.

his comprehensive analysis of the pie charts and the action taken report aims to address the key areas of improvement highlighted by the student feedback, ensuring a continuous enhancement of the teaching and learning experience.

OAC COORDINATOR

Co-Ordinator
Internal Quality Assurance Cell
Government Degree Collego
Nagari, Chittoor (DL), A.P.

PRINCIPAL

PRINCIPAL Govt. Degree College Nagari - 517 590.